OMROL

Fluid level sensor (contact type)

E32-D82F

High-accuracy detection of fluid level in washing tank.

- Uses Teflon (PFA) with excellent chemical and oil resistance.
- Capable of detecting high-temperature fluids such as sulfuric acid in a wafer washing tank. (-40 to +200°C)
- Achieves a high repetition precision of 0.5 mm (in pure water).
- Employs a dripping prevention mechanism.



Ordering Information

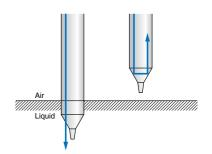
Fiber Units

Fiber Units	Applicable amplifier unit			
Sensor type	Shape	Model	Remarks	Model
Diffuse-reflective		E32-D82F1	Length of no-bending section: 150 mm from tip	E3X-DA-N E3X-NA
		E32-D82F2	Length of no-bending section: 350 mm from tip	

Rating/performance

Sensor type			Diffuse-reflective			
Item Model			E32-D82F1 E32-D82F2			
Standard sensing object			Pure water at 25°C			
Differential distance		U ,	3 mm max.			
Repetition precision			0.5 mm or less			
Permissible angle of detection object inclination		ngle of detection	±10° or less			
Perim- eter	 Teflon section within 1.5 m of fiber tip*1 		Operating: -40 to +200°C, Storage: -40°C to +85°C (with no icing or condensation)			
Tem- pera- ture	Parts other than the		Operating/storage: -40 to +85°C (no ice formation or condensation)			
Ambient humidity		dity	Operating/storage: 35 to 85% RH			
Periph	Peripheral pressure		Operating: -50 kPa to 500 kPa			
Admissible bending radius (10% under fluid level)			40 mm or higher (25 mm for plastic fiber section)			
average)		Length of no- bending section	150 mm from tip	350 mm from tip		
		Sensor case	Teflon (PFA)			
		Fiber cladding	Black polyethylene			
		Connector	Brass-nickel coating			
Protective structure		ucture	IEC Standard IP68*2			
Weight (Packed state)		ed state)	Approx. 75 g			
Accessories			Fiber cutter			
1. Teflon is a registered trademark of Dupont Company and Mitsui Dupont Chemical Company for the						

Principle of operation



- In air, the difference between the index of refraction of the Teflon section and that of air is larger, and the light is reflected by the detected surface and returns to the light receiver.
- In the fluid, there is almost no difference between the index of refraction of the Teflon section and that of the fluid, and the light radiates into the fluid.

Teflon is a registered trademark of Dupont Company and Mitsui Dupont Chemical Company for their fluoride resin.

Only applies to Teflon section; the standard requires no bubbling when air at 98 kPa is injected for 30 seconds at a depth of 100 mm in water.

Operation

Teaching type

1. Using teaching without work

Perform teaching with the tip of the fiber unit in the fluid. (The sensitivity is set to the top 10% of the received light intensity in fluid for stronger performance with respect to fluctuations in received light intensity due to fluid leakage, and thus teaching without work for high viscosity fluids is effective.)

Sensitivity control type

2. Using teaching with/without work

Perform teaching after the object has been removed from the fluid, and then repeat teaching with the object in the fluid. (Teaching with/without work is effective for fluids in which bubbles form at high temperature.)

Note: If set to the maximum sensitivity with the object removed from the fluid, detection of the fluid will no longer be possible.

Sequence	Detection state Sensitivity adjuster		Indicator state		Adjustment procedure
1		(A) 	Green O OFF	Red OFF	Determine the position A at which the incident light indicator lamp (red) illuminates as the sensitivity control is gradually increased from the minimum setting after the object has been removed from the fluid.
2			Green O OFF	Red OFF	 If the red indicator lamp illuminates at the maximum sensitivity setting, gradually decrease the sensitivity control from the maximum setting with the object in the fluid, and determine the position B at which the incident light indicator lamp (red) goes off. If the red indicator lamp goes off at the maximum sensitivity
3			Green ON	Red O OFF	Set the sensitivity control to C midway between A and B. At this time, verify that the stability indicator lamp (green) illuminates both with and without fluid.

Precautions

Correct Use

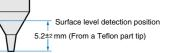
Installation

- Use the no-bending section to secure the fiber unit. If the fiber unit is secured without using the no-bending section, the fluid level detection position may shift.
- Influences from the sides or bottom may interfere with detection. In that case, remove to a distance that is not subject to these influences, or apply a black coating to the sides and bottom.
- If you need to use the system in a dangerous location, use only the fiber unit in the dangerous location and place the amplifier unit in a safe location.

For adjustment

About the fluid level detection position

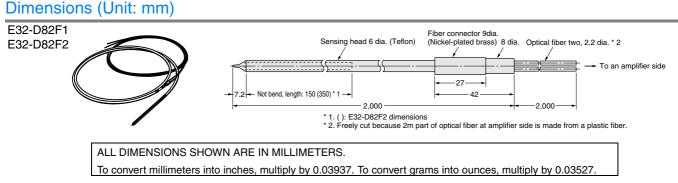
The fluid level detection position is located 5.2 ± 2 mm from the tip of the Teflon section (see the diagram at right). The fluid level detection



position will vary depending on the surface tension of the fluid and the dampness of the detection position of the fiber unit.

Miscellaneous

- Operation will not be stable in the following situations. (1) Bubbles adhere to the cone of the detector head. (2) Solutes have precipitated onto the cone of the detector head. (3) The fluid has a high viscosity.
- Some fluids such as those of a milky-white color may not permit detection.
- Take care not to strike the tip with any object. A damaged or deformed detector head may cause unstable operation.



Cat. No. E41E-EN-01

In the interest of product improvement, specifications are subject to change without notice.